#### CULTURE AND NEIGHBORHOOD SERVICES COUNCIL COMMITTEE DASHBOARD

October to May FY2021 Activity



**Trees Adopted** 

FY2021 Goal/Estimate: 4,000



**Trees Planted** 

FY2021 Goal/Estimate: 1,250<sup>1</sup>



**Under 1 Roof Projects Completed** 

FY2021 Goal/Estimate: 225<sup>2</sup>



**Commercial Permits Issued** 

FY2021 Goal/Estimate: 2,760



**Residential Permits Issued** 

FY2021 Goal: 4,218



**Miles of Sidewalks Completed** 

FY2021 Goal/Estimate: 45<sup>3</sup>

**Demolition Permits Issued: 265** 

Meals served at Senior Centers: 524,709

#### **Eviction Update**

Households receiving Right to Counsel legal aid: 617 Court Team Tracked Resets: 890 Dismissals: 616

- 1. Staff will plant 1,000 new trees from July to September.
- 2. The FY2020 goal of 300 roofs is 100% complete as of Sept. 30, 2020. We have completed 248 roofs in FY21 which represents 110% of the 225 goal.
- 3. Numbers reflected are as of April 30 2021. In FY2021, Public Works will construct 43 miles of new sidewalks and repair 2 miles of sidewalks for a total of 45 miles constructed city-wide, weather permitting.

Dashboard for October 1 to May 31, 2021 Culture and Neighborhood Services Council Committee June 7, 2021

FY 2021 Tree Adoption Goal: 4,000 FY 2021 Tree Planted Goal: 1,250

	Parks and Recreation			Parks and Recreation			
	Depai	rtment – Tr	rees	Department – Trees			
	October	2020 – Ma	y 2021	ı	May 2021		
CD	Trees	Trees	Total	Trees	Trees	Total	
CD	Adopted <sup>1</sup>	Planted <sup>2</sup>	100	Adopted <sup>1</sup>	Planted <sup>2</sup>	Total	
1	280	3	283	0	0	0	
2	1,448	35	1,483	0	0	0	
3	1,886	14	1,900	0	0	0	
4	164	7	171	100	0	100	
5	504	13	517	0	0	0	
6	224	0	224	0	0	0	
7	286	7	293	0	1	1	
8	1,415	29	1,444	0	0	0	
9	14	0	14	0	0	0	
10	454	79	533	100	79	179	
Total	6,675	187	6,862	200	80	280	

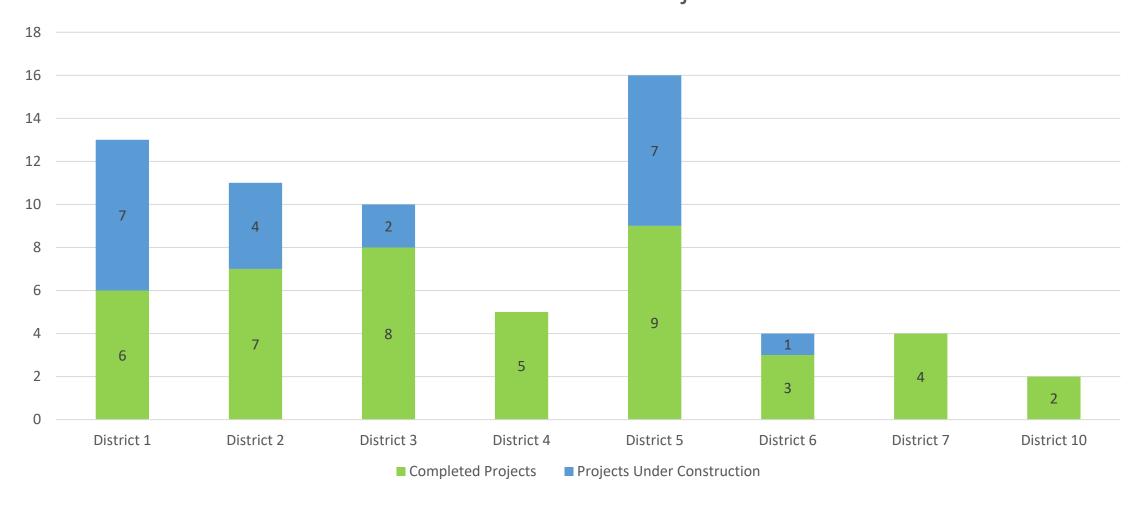
- 1. Trees adopted include all the trees that we provide for free to the public at various events hosted by Parks or other partner organizations throughout the City. Some of these include Arbor Day, Mission Marquee, Jammin' Jams, and Outreach Tables.
- 2. Trees planted include all the trees planted by City staff, contractors, or partner organizations on both public and private property. Some of these programs include planting of trees in City parks / facilities.

## FY 2021 Under 1 Roof Program

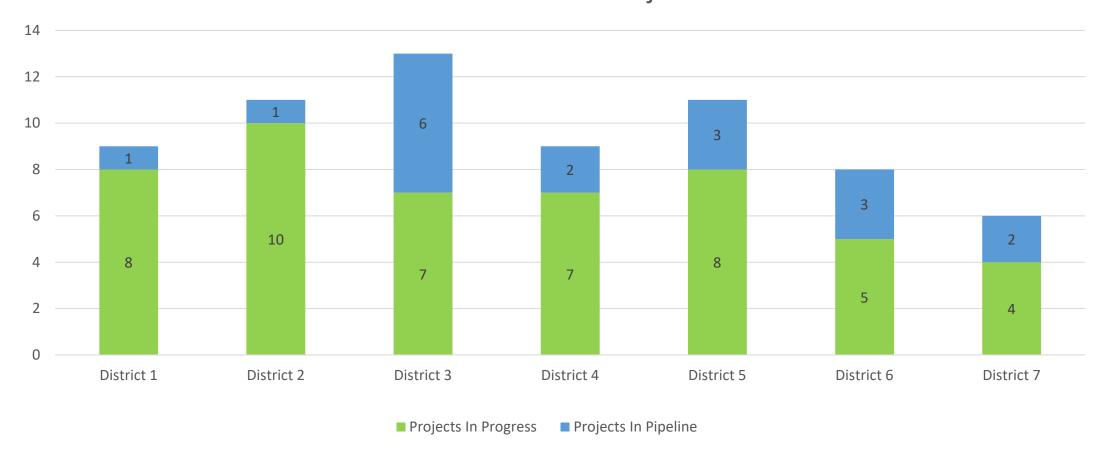
We have completed 248 roofs in FY 2021 which represents 110% of the 225 goal.

	D1	D2	D3	D4	D5	D6	D7	D8	D9	D10	Total
Slots Allotted Per Equity Metrics	29	38	43	31	37	25	18	2	1	1	225
Roofs Completed October-April	23	31	63	20	50	12	20	0	1	2	222
Roofs Completed in May	7	5	4	2	1	5	0	1	1	0	26
TOTAL ROOFS COMPLETED	30	36	67	22	51	17	20	1	2	2	248

# FY 2020 Owner-Occupied Rehabilitation & Reconstruction Program Total: 65 Funded Projects



## FY 2021 Owner-Occupied Rehabilitation & Reconstruction Program Total: 67 Funded Projects



- 49 Projects in Progress are pending construction start date or under construction.
- 18 Projects in Pipeline are pending program qualification completion (title clearance, insurance verification, etc.).

## Development Services Department FY 2021 Permit Activity (excludes trade permits)

FY 2021 Commercial Permit Goal: 2,760 FY 2021 Residential Permit Goal: 4,218

#### October - May 2021 Permit Activity

Council	Commercial				Residential	
District	Existing	New	Combined	Existing	New	Combined
1	111	96	207	155	83	238
2	54	141	195	138	1025	1163
3	32	78	110	131	506	637
4	12	115	127	69	577	646
5	28	53	81	85	103	188
6	28	104	132	44	82	126
7	32	73	105	54	39	93
8	94	146	240	48	314	362
9	73	142	215	58	118	176
10	47	113	160	82	369	451
OCL/ETJ <sup>1</sup>	0	0	0	24	385	409
Total	511	1061	1572	888	3601	4489

#### May 2021 Permit Activity

Council	Comm	ercial	Resi	dential
District	Existing	New	Existing	New
1	5	10	16	4
2	6	9	8	83
3	2	5	7	42
4	0	6	6	73
5	0	2	5	20
6	2	7	4	11
7	3	10	2	4
8	5	11	3	13
9	6	7	4	10
10	0	6	5	22
OCL/ETJ <sup>1</sup>	0	0	1	29
Total	29	73	61	311

- 1. Outside City Limits/within the City's Extra territorial Jurisdiction
- 2. Data for May is preliminary and reflects May 1 through May 15, 2021

## Development Services Department FY 2021 Demolitions

#### **Cumulative (October - May 15) 2021 Demolitions**

	Total Damalitians	City De	emolitions by f	Process	All Demolition
CD	Total Demolitions by City*	BSB Demo Order <sup>1</sup>	Emergency <sup>2</sup>	Hold Harmless <sup>3</sup>	Permits Issued
1	4		3	1	48
2	11	2	8	1	39
3	5	2	3		28
4	6	1	2	3	41
5	12	3	4	5	56
6	0				11
7	4		3	1	13
8	0				12
9	0				9
10	0				8
Total	42	8	23	11	265

<sup>\*</sup> Completed by City contractor

#### May 1-15, 2021 Demolitions

(Data for this month is preliminary)

	Total Domalitions	City De	molitions by f	All Demolition	
CD	Total Demolitions by City*	BSB Demo Order <sup>1</sup>	Emergency <sup>2</sup>	Hold Harmless <sup>3</sup>	Permits Issued
1	0				3
2	4	2	2		5
3	1	1			2
4	0				4
5	1	1			4
6	0				0
7	1			1	2
8	0				0
9	0				0
10	0				0
Total	7	4	2	1	20

<sup>\*</sup> Completed by City contractor

- 1. A demolition order issued by the Building Standards Board (quasi-judicial board)
- 2. A demolition that occurred due to being declared an emergency demolition (such as a demolition which occurs due to a fire or other sudden act; order is not issued by BSB)
- 3. owner of the property voluntarily agrees to allow the City to demolish the structure(s) pursuant to chapter 6-159 (order is not issued by BSB)

## Department of Arts and Culture Calendar of Events

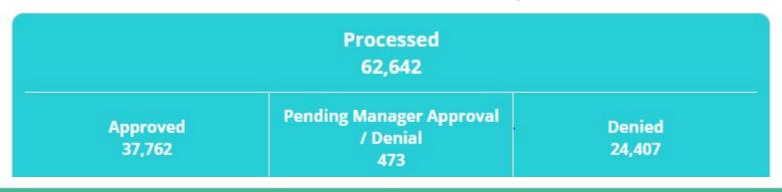
June 2021	of Events
	Atalian Talant Davidanas et al Care Astrola
June 1 – June 17	Atelier Talent Development at San Antonio
	School of Performing Arts (SASPA) Actors Core
	2021 @ Virginia Louise Theater
	Sat 1 p.m. – 3 p.m.
June 1 – June 30	Fiber Artists of San Antonio's Connecting Threads
	In Covid Times
	Online 8 a.m.
June 1 – July 3	The Magik Theatre's Charlotte's Web @ Magik
	Theatre Fri, Sat & Sun Various hours
June 1 – August 1	Witte Museum's Te Amo Fiesta @ Witte Museum
ŭ	10 a.m. – 5 p.m.
June 1 – August 2	The Magicians Agency Theatre's Magic and
	Comedy @ The Magician Agency Theatre
	Fri/Sat/Sun Various times
June 1 – August 12	Guadalupe Cultural Arts Center's Resurgence Art
Julic I - August IZ	Exhibit @ Galeria Guadalupe
1 4 . 6 1 2 5	Tues/Wed/Thurs 12 p.m. – 5 p.m.
June 1 – Sept 25	The DoSeum's Voyage To The Deep Traveling
	Exhibit @The DoSeum
	Mon-Sat 9 a.m. & Sun 11 a.m.
June 1 – Sept 25	The DoSeum's <i>Voyage To The Deep</i> @ The
	DoSeum Mon – Sat 10 a.m. – 4:30 p.m.
	Sun 11 a.m. – 4:30 p.m.
June 2 – 5	Witte Museum's Live the West: Photographs by
	Janell Kleberg at Witte Museum
	Thurs/Fri/Sat 10 a.m. – 5 p.m. &
	Sun 12 p.m. – 5 p.m.
June 5	San Antonio African American Community
	Archive and Museum's Oral History & Storytelling
	Workshop featuring Andrea "Vocab" Sanderson
	at Arneson River Theatre
	10 a.m. – 12 p.m.
June 6	Musical Bridges Around the World's
Julie 0	Through a Child's Eyes   Russell Hill Rogers
	Musical Evenings @ San Fernando Cathedral
	1
lung C	Online 7 p.m.
June 6	San Antonio African American Community
	Archive and Museum's Black History Film Series -
	"Walk on the River" @ Arneson River Theatre
	8 p.m.
June 6 – Jul 25	Atelier Talent Development's Actor Squad 2021
	@ Avant Studios Sun 1 p.m. – 3 p.m.
June 11 – Sept 5	San Antonio Museum of Art's
	America's Impressionism: Echoes of a Revolution
	at San Antonio Museum of Art
	Tues – Sun Various times
June 12	San Antonio Museum of Art's Museum Market
	@ San Antonio Museum of Art 10 a.m. – 3 p.m.
	1

June 12 & 19	Comini Ink Writing Arts Contor's Porforthy
June 12 & 19	Gemini Ink Writing Arts Center's Perfectly
	Irresistible: Creating Sympathetic Characters
	Online 9 a.m. – 12 p.m.
June 13	San Antonio Museum of Art and Ballet
	Conservatory of South Texas SAMA's Ballet in the
	Garden @ San Antonio Museum of Art
	8:30 a.m. – 9:30 a.m.
June 16	Gemini Ink Writing Arts Center's Veteran's
	Writing Collective with Sarah Colby
	Online 6:30 p.m. – 8:30 p.m.
June 19	San Antonio Museum of Art's Welcome: A Virtual
	Poetry Declaration for World Refugee Day
	Online 6 p.m. – 8 p.m.
June 19 – 20	Gemini Ink Writing Arts Center's Igniting the
	Story in Your Writing Process: A 2-Day Bootcamp
	with Andre Dubus III
	Online 1 p.m. – 3 p.m.
June 23 – July 11	Tobin Center for the Performing Arts'
·	Gabriel Iglesias @ Tobin Center for the
	Performing Arts Wed-Sun Various times
June 22 – July 13	Gemini Ink Writing Arts Center's Cultivating
,	Fields: An Introduction to Writing Poetry with jo
	reyes-boitel
	Online Tues 6 p.m. – 7:30 p.m.
Ongoing	Peterson Entertainment, Llc Monday Night
	Menagerie
	Online Mon 8:30 p.m. – 9:30 p.m.
Ongoing	Presented by Peterson Entertainment, Llc
	I sing the sax electric @ Sanchos Cantina y Cocina
	Fri 8:00 p.m. – 10 p.m.
	111 0.00 p.iii. 10 p.iii.

Learn more about arts events weekly by visiting SanAntonio.gov/arts and following @getcreativesa on social media.

Neighborhood & Housing Services Department Emergency Housing Assistance Program (EHAP)

### Dashboard As of June 1, 2021



As of Jun 01

Total Expended \$107.9M

### \$107,932,394











Total People Assisted 100,709 Avg. Assistance Per Person \$1,072 Avg. Assistance Per Household \$2,858